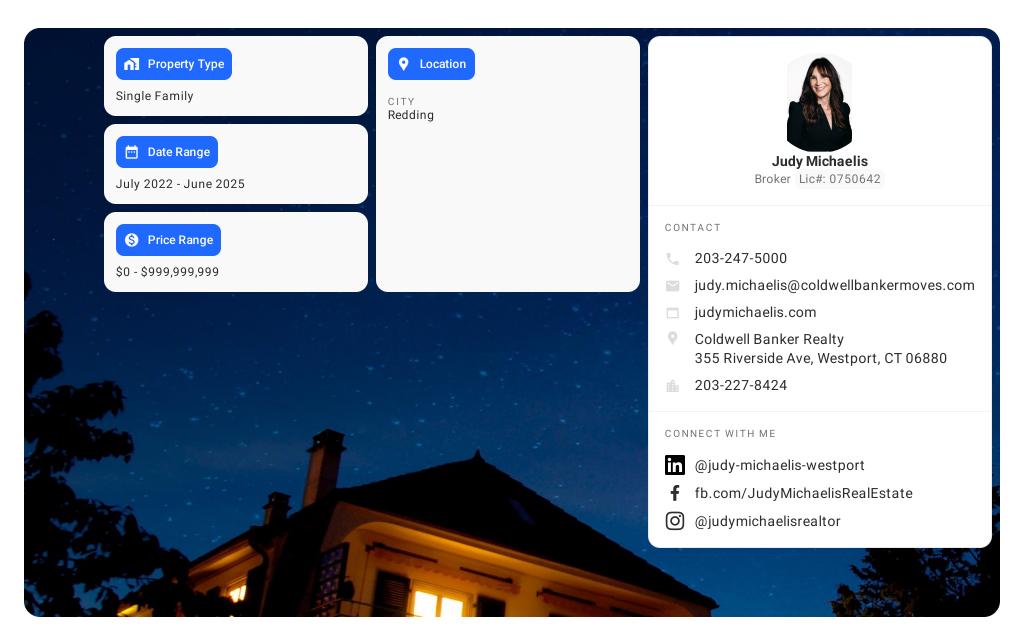


Market Trends Report June 2025





Judy Michaelis

M: 203-247-5000 Lic#: 0750642 judy.michaelis@coldwellbankermoves.com https://www.judymichaelis.com City: Redding
Price Range: \$0 \$999,999,999

Properties: Single Family

Overview

The overview below shows real estate activity from January 2025 to June 2025. You will see data comparisons between June and the previous month, the last three months and June 2024.

| | | Monthly Trends | | | |
|-------------------------------------|-------------|----------------|-------------|-------------|-------------|
| Overview | YTD Avg. | June | May | Mar May. | Jun. 2024 |
| New Listings | 88 | 14 | 29 | 20 | 23 |
| Average Sales Price per Square Foot | 322 | 359 | 293 | 297 | 316 |
| Average Days on Market | 79 | 31 | 103 | 94 | 37 |
| Number of Properties for Sale | 180 | 35 | 42 | 33 | 36 |
| Average List Price | \$1,372,526 | \$1,458,114 | \$1,433,283 | \$1,334,910 | \$1,433,481 |
| Median List Price | \$1,089,000 | \$1,085,000 | \$1,097,000 | \$1,013,667 | \$942,000 |
| Average Sales Price | \$1,062,309 | \$934,000 | \$1,018,700 | \$891,284 | \$1,043,714 |
| Median Sales Price | \$988,983 | \$925,000 | \$899,900 | \$852,467 | \$1,006,000 |
| Sales Price / List Price Ratio | 97.38% | 106% | 94.28% | 95.37% | 105.3% |
| Number of Properties Sold | 45 | 11 | 7 | 7 | 7 |
| Month's Supply of Inventory | 4.13 | 3.18 | 6 | 4.52 | 5.14 |
| Absorption Rate | 0.26 | 0.31 | 0.17 | 0.24 | 0.19 |





M: 203-247-5000 Lic#: 0750642 judy.michaelis@coldwellbankermoves.com https://www.judymichaelis.com City: Redding
Price Range: \$0 \$999,999,999
Properties: Single Family

Average & Median Sales Price

The median sales price in June 2025 was \$925,000, up 2.79% from \$899,900 from the previous month and -8.05% lower than \$1,006,000 from June 2024. The June 2025 median sales price was at a mid level compared to June 2024 and 2023. The average sales price in June 2025 was \$934,000, down -8.31% from \$1,018,700 from the previous month and -10.51% lower than \$1,043,714 from June 2024. The June 2025 average sale price was at its lowest level compared to June 2024 and 2023.



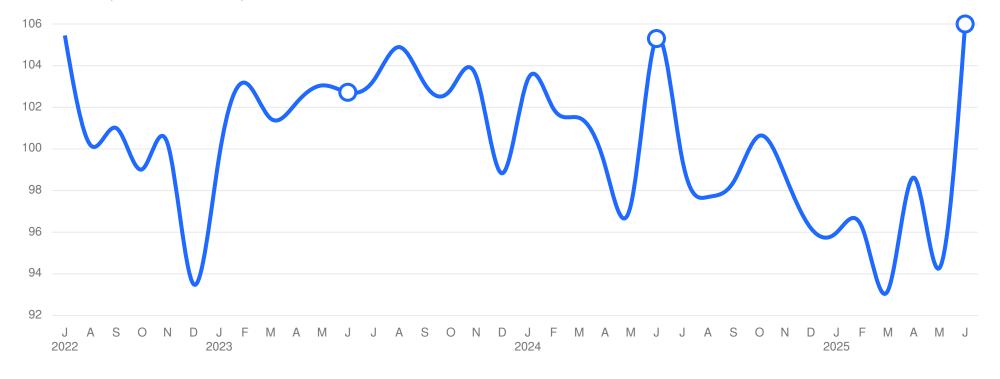


M: 203-247-5000 Lic#: 0750642 judy.michaelis@coldwellbankermoves.com https://www.judymichaelis.com **City: Redding**Price Range: \$0 - \$999,999,999

Properties: Single Family

Sales Price / List Price Ratio

The sales price/list price ratio is the average sale price divided by the average list price for sold properties expressed as a percentage. If it is above 100%, homes are selling for more than the list price. If it is less than 100%, homes are selling for less than the list price. The June 2025 sales price/list price ratio was 106%, up from 94.28% from the previous month and equal to June 2024.







M: 203-247-5000 Lic#: 0750642 judy.michaelis@coldwellbankermoves.com https://www.judymichaelis.com **City: Redding** Price Range: \$0 -\$999,999,999

Properties: Single Family

Number of Properties Sold & Absorption Rate

The number of properties sold in June 2025 was 11, up 57.14% from 7 from the previous month and 57.14% higher than 7 from June 2024. The June 2025 sales were at a mid level compared to June 2024 and 2023. Absorption rate is the avg number of sales per month divided by the total number of available properties.



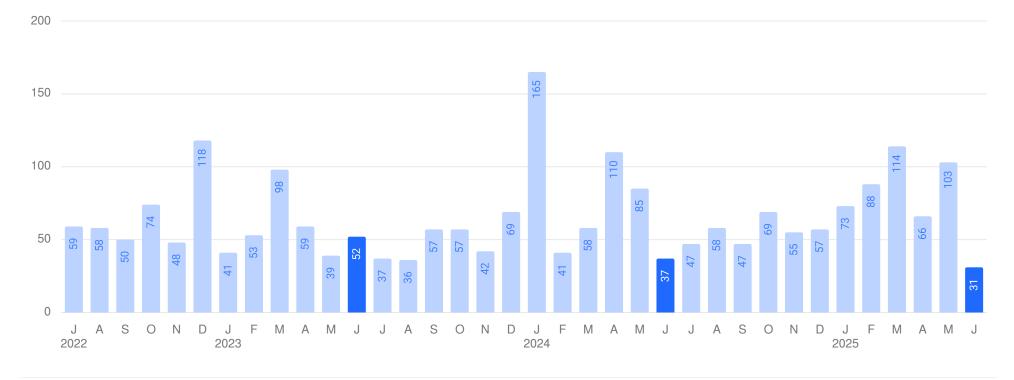


M: 203-247-5000 Lic#: 0750642 judy.michaelis@coldwellbankermoves.com https://www.judymichaelis.com **City: Redding**Price Range: \$0 - \$999,999,999

Properties: Single Family

Average Days on Market

The average days on market (DOM) is the number of days a property is on the market before it sells. An upward trend in DOM tends to indicate a move towards a buyer's market, a downward trend tends to indicate a move towards seller's market. The DOM for June 2025 was 31 days, down -69.90% from 103 days from the previous month and -16.22% lower than 37 days from June 2024. The June 2025 DOM was at its lowest level compared with June 2024 and 2023.



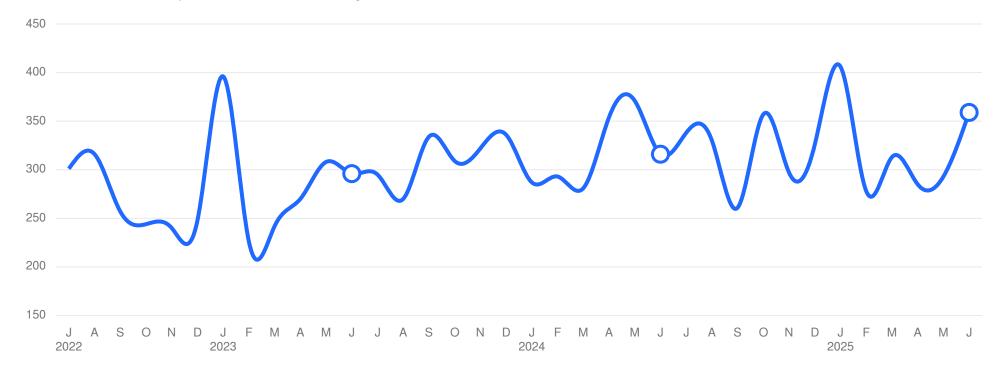


M: 203-247-5000 Lic#: 0750642 judy.michaelis@coldwellbankermoves.com https://www.judymichaelis.com **City: Redding**Price Range: \$0 - \$999,999,999

Properties: Single Family

Average Sales Price per Square Foot

The average sales price per square foot is a more normalized indicator for the direction of property value. The sales price per square foot in June 2025 was \$359, up 22.53% from \$293 from the previous month and 13.61% higher than \$316 from June 2024.







M: 203-247-5000 Lic#: 0750642 judy.michaelis@coldwellbankermoves.com https://www.judymichaelis.com **City: Redding**Price Range: \$0 - \$999,999,999

Properties: Single Family

Inventory & MSI

The number of properties for sale in June 2025 was 35, down -16.67% from 42 from the previous month and -2.78% lower than 36 from June 2024. The June 2025 inventory was at a mid level compared with June 2024 and 2023. A comparatively lower MSI is more beneficial for sellers while a higher MSI is better for buyers. The June 2025 MSI of 3.18 months was at a mid level compared with June 2024 and 2023.



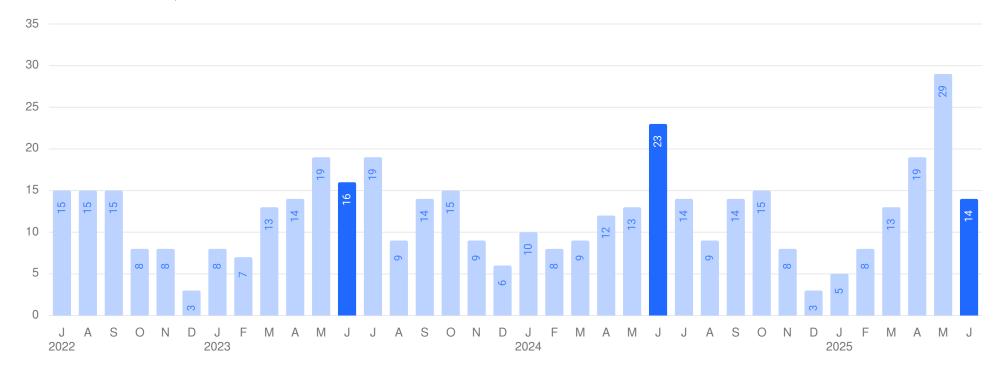


M: 203-247-5000 Lic#: 0750642 judy.michaelis@coldwellbankermoves.com https://www.judymichaelis.com **City: Redding**Price Range: \$0 - \$999,999,999

Properties: Single Family

New Listings

The number of new listings in June 2025 was 14, down -51.72% from 29 from the previous month and -39.13% lower than 23 from June 2024. The June 2025 listings were at its lowest level compared to June 2024 and 2023.



Based on information from SmartMLS for the period 07/01/2022 through 6/30/2025. Source data is deemed reliable but not guaranteed. Real estate agents affiliated with Coldwell Banker Realty are independent contractor sales associates, not employees. ©2025 Coldwell Banker. All Rights Reserved. Coldwell Banker and the Coldwell Banker logos are trademarks of Coldwell Banker Real Estate LLC. The Coldwell Banker® System is comprised of company owned offices which are owned by a subsidiary of Realogy Brokerage Group LLC and franchised offices which are independently owned and operated. The Coldwell Banker System fully supports the principles of the Fair Housing Act and the Equal Opportunity Act.