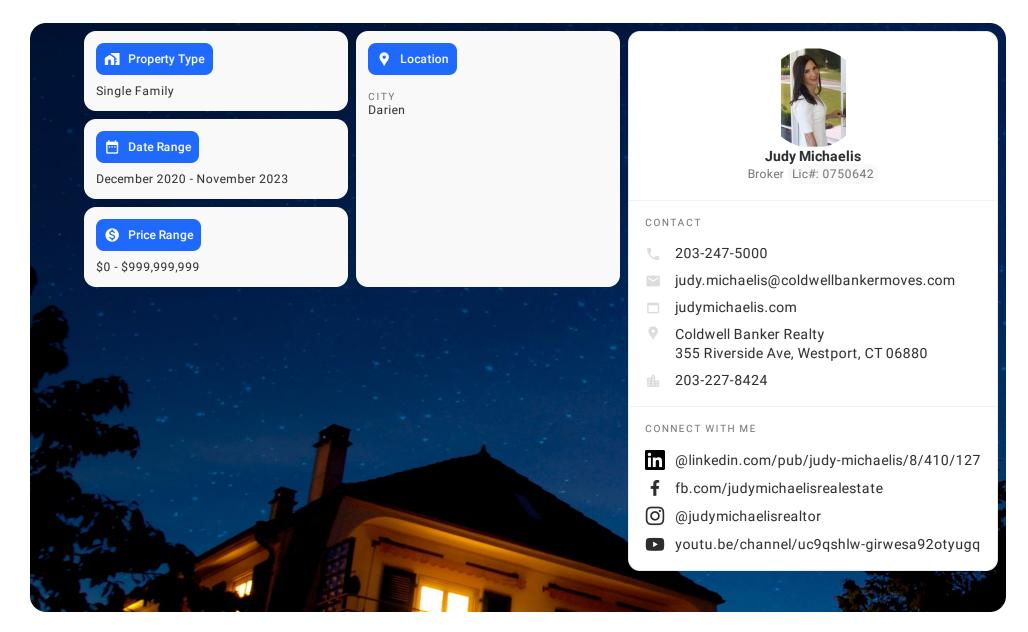


# Market Trends Report November 2023





4	10
	10
	-

 Judy Michaelis
 M: 203-247-5000

 Broker
 Lic#: 0750642

judy.michaelis@coldwellbankermoves.com https://www.judymichaelis.com **City: Darien** Price Range: \$0 -\$999,999,999 Properties: Single Family

#### Overview

The overview below shows real estate activity from January 2023 to November 2023. You will see data comparisons between November and the previous month, the last three months and November 2022.

			Monthly Trends			
Overview	YTD Avg.	November	October	Aug Oct.	Nov. 2022	
New Listings	267	9	20	22	9	
Average Sales Price per Square Foot	592	586	592	634	573	
Average Days on Market	50	41	78	55	60	
Number of Properties for Sale	449	25	38	40	41	
Average List Price	\$4,070,227	\$6,086,720	\$4,829,184	\$4,491,388	\$2,490,402	
Median List Price	\$3,032,727	\$5,325,000	\$3,537,500	\$2,934,167	\$2,075,000	
Average Sales Price	\$1,955,921	\$1,939,100	\$2,154,562	\$2,218,856	\$2,087,986	
Median Sales Price	\$1,753,149	\$1,747,500	\$2,000,000	\$1,936,881	\$1,647,500	
Sales Price / List Price Ratio	103.08%	103.13%	104.59%	103.37%	102.52%	
Number of Properties Sold	217	20	16	19	26	
Month's Supply of Inventory	2.8	1.25	2.38	2.23	1.58	
Absorption Rate	0.5	0.8	0.42	0.48	0.63	





aelis M: 203-247-5000 Lic#: 0750642 judy.michaelis@coldwellbankermoves.com https://www.judymichaelis.com **City: Darien** Price Range: \$0 -\$999,999,999 Properties: Single Family

#### Average & Median Sales Price

The median sales price in November 2023 was \$1,747,500, down -12.62% from \$2,000,000 from the previous month and 6.07% higher than \$1,647,500 from November 2022. The November 2023 median sales price was at its highest level compared to November 2022 and 2021. The average sales price in November 2023 was \$1,939,100, down -10.00% from \$2,154,562 from the previous month and -7.13% lower than \$2,087,986 from November 2022. The November 2023 average sale price was at a mid level compared to November 2021.



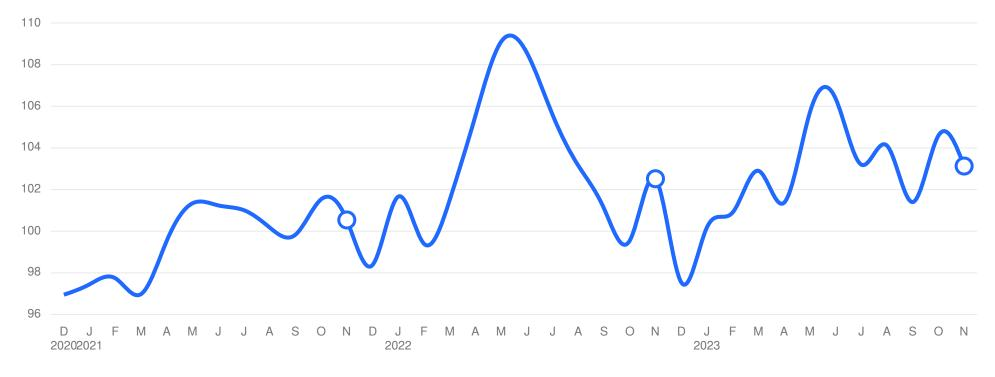




M: 203-247-5000 Lic#: 0750642 judy.michaelis@coldwellbankermoves.com https://www.judymichaelis.com **City: Darien** Price Range: \$0 -\$999,999,999 Properties: Single Family

### Sales Price / List Price Ratio

The sales price/list price ratio is the average sale price divided by the average list price for sold properties expressed as a percentage. If it is above 100%, homes are selling for more than the list price. If it is less than 100%, homes are selling for less than the list price. The November 2023 sales price/list price ratio was 103.13%, down from 104.59% from the previous month and equal to November 2022.







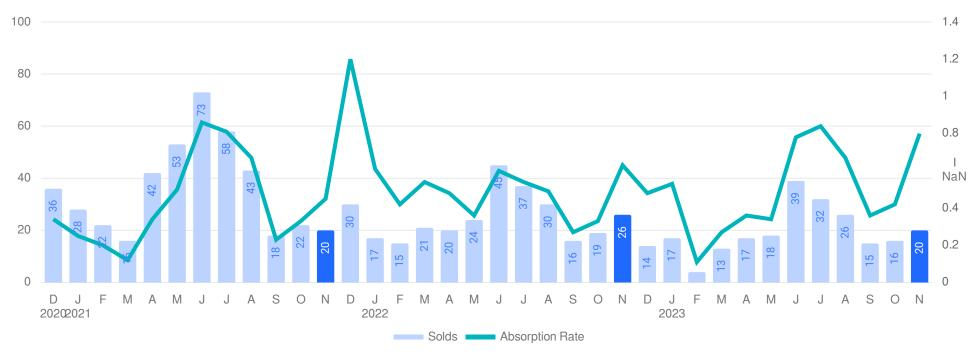
 M: 203-247-5000

 Lic#: 0750642

judy.michaelis@coldwellbankermoves.com https://www.judymichaelis.com **City: Darien** Price Range: \$0 -\$999,999,999 Properties: Single Family

## Number of Properties Sold & Absorption Rate

The number of properties sold in November 2023 was 20, up 25.00% from 16 from the previous month and -23.08% lower than 26 from November 2022. The November 2023 sales were at its lowest level compared to November 2022 and 2021. Absorption rate is the avg number of sales per month divided by the total number of available properties.



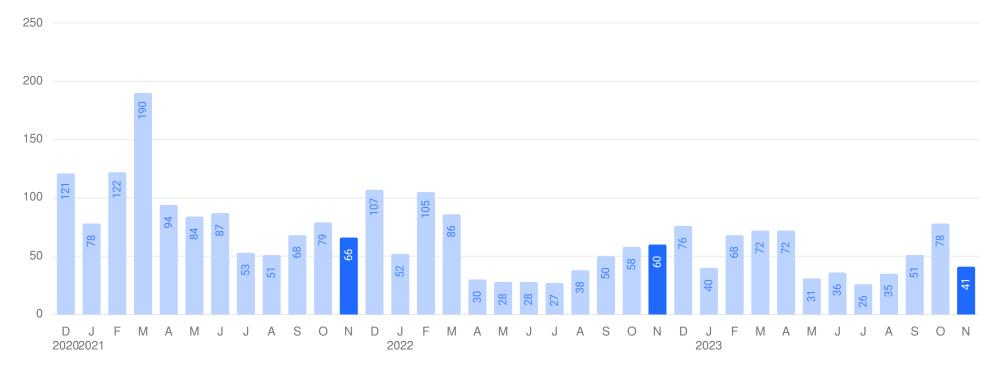




aelis M: 203-247-5000 Lic#: 0750642 judy.michaelis@coldwellbankermoves.com https://www.judymichaelis.com **City: Darien** Price Range: \$0 -\$999,999,999 Properties: Single Family

#### Average Days on Market

The average days on market (DOM) is the number of days a property is on the market before it sells. An upward trend in DOM tends to indicate a move towards a buyer's market, a downward trend tends to indicate a move towards seller's market. The DOM for November 2023 was 41 days, down -47.44% from 78 days from the previous month and -31.67% lower than 60 days from November 2022. The November 2023 DOM was at its lowest level compared with November 2022 and 2021.







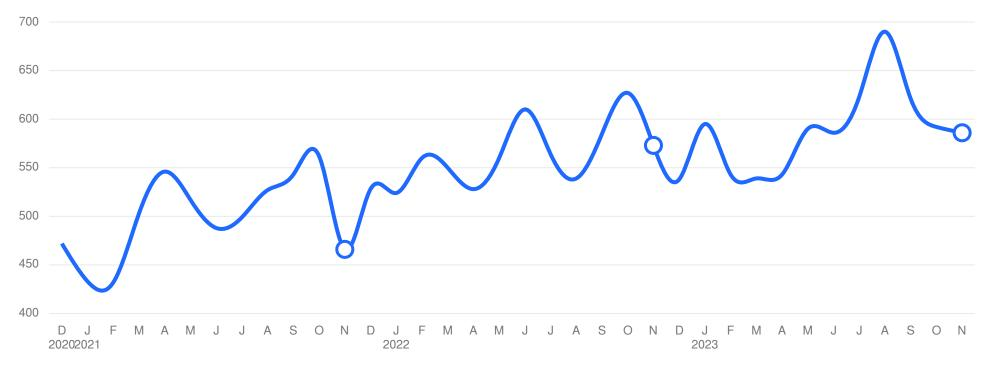
 Aelis
 M: 203-247-5000

 Lic#: 0750642

judy.michaelis@coldwellbankermoves.com https://www.judymichaelis.com **City: Darien** Price Range: \$0 -\$999,999,999 Properties: Single Family

#### Average Sales Price per Square Foot

The average sales price per square foot is a more normalized indicator for the direction of property value. The sales price per square foot in November 2023 was \$586, down -1.01% from \$592 from the previous month and 2.27% higher than \$573 from November 2022.







M: 203-247-5000 Lic#: 0750642 judy.michaelis@coldwellbankermoves.com https://www.judymichaelis.com **City: Darien** Price Range: \$0 -\$999,999,999 Properties: Single Family

## Inventory & MSI

The number of properties for sale in November 2023 was 25, down -34.21% from 38 from the previous month and -39.02% lower than 41 from November 2022. The November 2023 inventory was at its lowest level compared with November 2022 and 2021. A comparatively lower MSI is more beneficial for sellers while a higher MSI is better for buyers. The November 2023 MSI of 1.25 months was at its lowest level compared with November 2022 and 2021.





		9-	
-		2	-
	A	K	
4	1	-	

elis M: 203-247-5000 Lic#: 0750642 judy.michaelis@coldwellbankermoves.com https://www.judymichaelis.com **City: Darien** Price Range: \$0 -\$999,999,999 Properties: Single Family

## New Listings

The number of new listings in November 2023 was 9, down -55.00% from 20 from the previous month and equal to November 2022. The November 2023 listings were at its lowest level compared to November 2022 and 2021.

